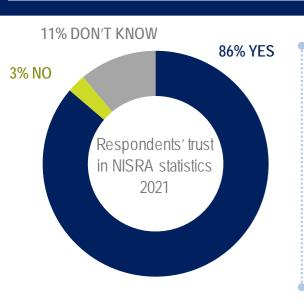
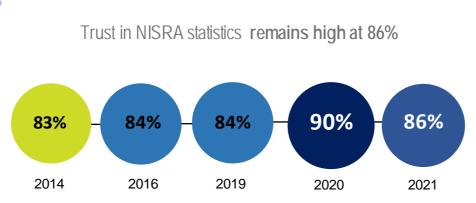
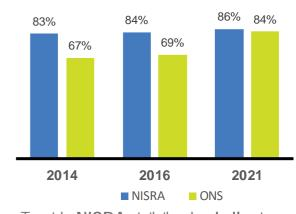


## Public Trust in Statistics produced by the Northern Ireland Statistics and Research Agency 2021

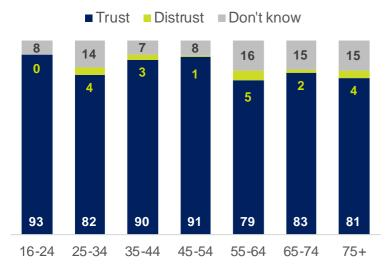
■ @nisra.gov.uk @NISRA







Trust in NISRA statistics is similar to trust in ONS statistics at 86%



## **BY AGE**

Among those who gave an opinion, there is no consistent pattern in trust of NISRA statistics between age groups



88%

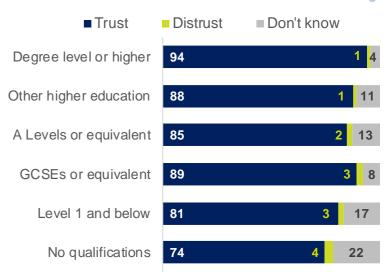
84%

In work

Not in work

## BY EMPLOYMENT

Among those who expressed an opinion, there is no significant difference in trust of NISRA statistics between those in paid employment and those who are not



## BY EDUCATION

For those who expressed an opinion, there is no significant variation in trust levels by educational achievement